

# **Department of Parks and Recreation**

# Fiscal 2022 Preliminary Budget Fact Sheet

## \$532.7

FY22 Preliminary Budget

# +\$29.6 million

Budget Since FY21 Adopted Budget of \$503.1 million

# +\$1.3 Million

New Needs in FY22

4,260

**Total Headcount** 

3,523

Full-time City-funded positions

# \$2.9 billion

4-Year Capital Budget

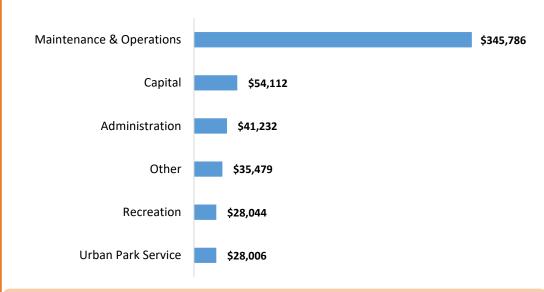
### \$5 billion

FY22 Preliminary
Capital Commitment
Plan for FY21-25

48%

Capital Commitment Rate

# **Budget (\$ in thousands) Breakdown by Program Area**



# City Council and Administration's adds to DPR's annual operating budget in the Fiscal 2021 Budget



**\$10 million** for 150 additional maintenance workers (CPWs and gardeners) not baselined and not included in Fiscal 2022 Preliminary Plan



**\$1.8** for Parks Equity Initiative (\$3.3 million decrease from the Fiscal 2020 PEI funding)

### **New in the Fiscal 2022 Preliminary Budget**



**\$15** million Savings Parks Job Training Hiring, DSS did not refer any POP seasonal workers to DPR



**\$5 million Savings** Re-estimate of contracts between DPR and Central Park Conservancy due to COVID-19 pandemic

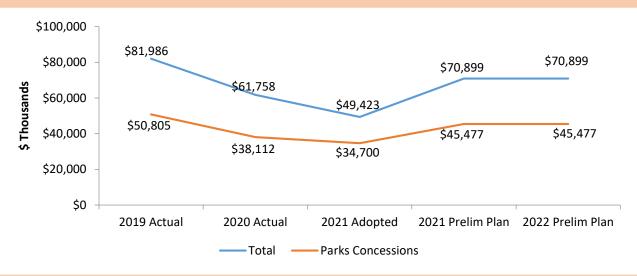
**\$2.1 million Savings** Hiring and Attrition Management, 141 positions

#### **Fiscal 2021 Budget Restorations**

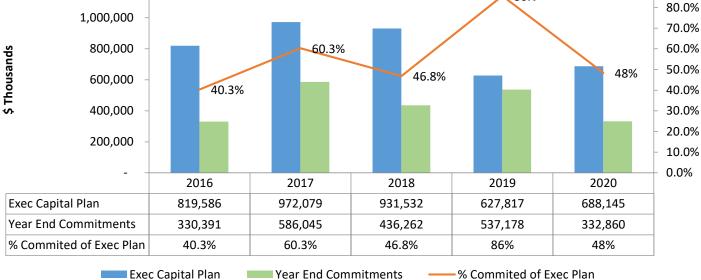


**\$4.7 million** for outdoor pools restoration in Fiscal 2021. As of the Fiscal 2021 Executive Plan, the total planned savings for pools closure was \$12 million

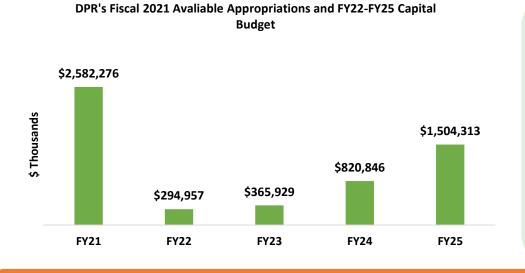
#### **DPR Miscellaneous Revenue**



# DPR Capital Commitment Rate



### **Fiscal 2022 Preliminary Capital Budget**



1,200,000

# \$ 2.9 billion

90.0%

Capital Budget for Fiscal 2022-2025

**5.4%**Share of total City's
Capital Budget of \$53.6